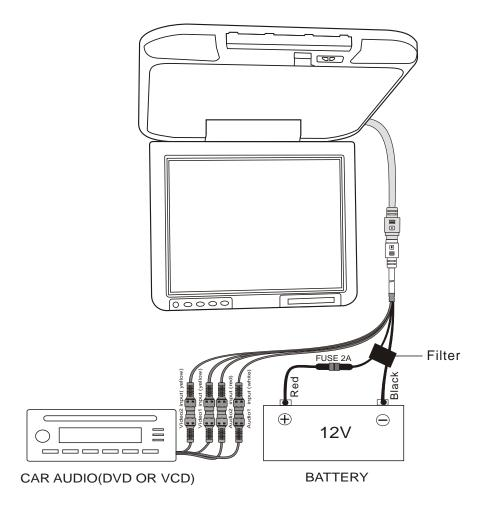
WIRING DIAGRAM



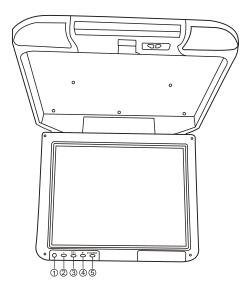


Instruction Manual



WARNING: HAZARD DO NOT OPERATE THIS UNIT UNLESS VEHICLE IS PARKED IN SAFE AND LEGAL AREA

PLVW1042R



Pannel

1.Sensor for remote

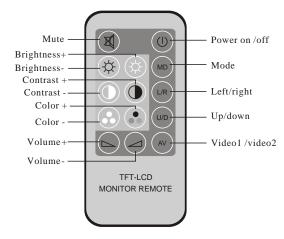
2. Adjustment (-)

3.SEL

4.Adjustment (+)

5.POWER

Remote control



Remark: MODE, UP/DOWN, VOLUME, MUTE are not available for this model.

Contents and specifications can be subjected to change without prior notice.

Specifications

Screen Size: 10inch 4:3TFT System: PAL/NTSC

Power source/Consumption: DC12V+/-20%,≤1250mA Video Input: Composition Video signal

Storage Temperature: -10° C ~ +85 $^{\circ}$ C Display Method : Color LCD

Resolution(HxV): 1024(H) x 768(V)

Back light: Cold Cathode Filament Tube

Monitor dimension: 286x280x35mm

Cautions

- Never connect the car adaptor to cigarette lighters for such as trucks or buses which use 24V DC power.
- ※ Do not expose the monitor to high humidity,dust,steam, oily smoke,direct sunlight etc.
- ※ For your safety, turn power OFF when not in use and unplug the adaptor.
- Never attempt your own maintenance. Consult your TV dealer or the company.
- * Avoid dropping and strong impact.
- ※ For your safety,the driver should not watch the Monitor or operate the controls while driving.

Accessories

1xRemote control

1xinstruction manual 1xMetal Bracket

WARNING:

DO NOT WATCH MONITOR WHILE VEHICLE IN MOTION. IT CAN BE HAZARDOUS.